



The CUEPIX 16IPTM is a versatile IP65 outdoor rated effect panel luminaire that features a 4x4 array of 16 30W 4-in-1 RGBA COB LEDs, 62° beam and 87° fileld angles, full pixel control and 5 pixel flip modes, RGB + Dynamic Amber modes, 16-bit dimming, variable dimming curve modes, high speed electronic shutter and strobe, adjustable LED refresh rate and gamma brightness for flicker free operation for TV and FILM, no fans for noise-sensitive applications, DMX, RDM (Remote Device Management), Kling-NET and Art-NET, and protocol support, IP65 rated 5pin XLR, RJ45 etherCON, and power in/out connections, full color 180° reversible LCD control panel, and a multi-voltage universal auto switching power supply (100-240v). Versatile rigging options include 90° adjustable and fixed yoke brackets with 3-position mounting holes, and integrated alignment pins and interlocks for multiple panel matrix designs. Optional 1/4 turn omega brackets available.

FEATURES

Versatile IP65 Outdoor Rated Effect Panel Luminaire

4x4 Array of 16 30W 4-in-1 RGBA COB LEDs

62° Beam and 87° Field Angles

Full Pixel Control with Pixel Flip Modes

RGB+ Dynamic Amber Channel Mode

16-bit Dimming and Variable Dimming Curve Modes

High Speed Electronic Shutter and Strobe

Adjustable LED Refresh Rate Frequency and Gamma

Flicker Free Operation for Broadcast TV and FILM

No Fans for Noise-Sensitive Application

DMX, RDM, Kling-NET, and Art-NET Protocol Support

90° Adjustable and Fixed Yoke Brackets w/3-Position Holes

Integrated Alignment Pins and Interlocks

Optional 1/4 Turn Omega Brackets Available



PRODUCT SPECIFICATIONS

SOURCE

16 30W 4-in-1 RGBA COD LEDs 50,000 Hour Average LED Life*

*May vary depending on several factors including but not limited to:
Environmental Conditions, Power/Voltage, Usage Patterns (On-Off Cycling), Control and Dimming.

PHOTOMETRIC DATA

6,400+ Total Lumen Output 62° Beam and 87° Field Angles 6,809 LUX 633 FC @3.3' (1m) (Full ON)

EFFECTS

Full Pixel Control with Pixel Flip Modes
RGB + Dynamic Amber Channel Modes
Smooth Color Mixing and Internal Color Macros
High Speed Electronic Shutter and Strobe
16-Bit Dimming and Variable Dimming Curve Modes

COLOR

RGBA

CONTROL / CONNECTIONS

14 DMX Channel Modes (128 channels)
Adjustable Refresh Rate (900-25,000 (Hz)
Adjustable Gamma Brightness (2.0, 2.2, 2.4, 2.8)
4 Button Control Panel / OLED Menu Display
DMX, RDM, Kling-Net and Art-Net Protocol Support
IP65 Locking 5pin XLR DMX, RJ45 Ethernet, Power In/Out
Fixture-to-Fixture Interlocking Alignment Pins/Locks

SIZE / WEIGHT

Length: 17.3" (440mm) Width: 8.1" (206mm)

Vertical Height: 17.3" (440mm) Weight: 33.0 lbs. (15.0kg)

ELECTRICAL / THERMAL

AC 100-240V - 50/60Hz 520W Max Power Consumption 14°F to 113°F (-10°C to 45°C)

APPROVALS / RATINGS

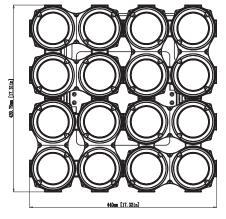
CE | cETLus | IP65

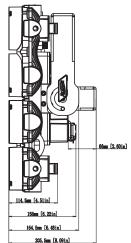
CUE326	CUEPIX 16IP
TRIGGER CLAMP	Heavy Duty Wrap Around Hook Style Clamp
SCABLE60	Safety Cable 24" (610mm) 60 lbs./27kg Rating
8050000053	Omega Bracket 107mm
STR527	5 ft. (1.5m) IP65 Locking 5pin XLR DMX Cable
NEU088	3 ft. (1m) IP65 Locking Power Link Cable

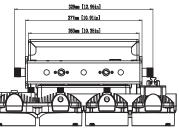
Additional cable lengths available

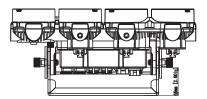
ORDERING INFORMATION

DIMENSIONAL DIAGRAMS












Fixture-to-Fixture Interlocking Alignment Pins/Locks



*4 panels linked together - each sold separately.

